



5/17 C2405

Mosquito-Proof Your Yard Habitat Checklist



Buckets Empty buckets and turn them over.

Gutters

Keep gutters clean and properly pitched.

Garbage cans and recycling bins Drill drainage holes in

the bottoms of garbage cans and recycling bins and keep them covered to prevent water from getting in.

Decks and Porches

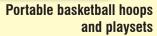
Make sure to check under decks and porches for containers that may hold water.

Bird Baths

Change water

at least once

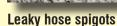
a week.



Make sure caps for basketball hoop fill holes are in place; replace if lost. Dry off playsets to prevent standing water.



Pitch downspout extensions so water drains completely after it rains or replace with a nonflexible extension that is pitched to drain fully. Keep the inside free of debris.



Fix leak or call a professional plumber.



use.

Empty or change the water every 5-7 days. Be sure to store indoors or turn over when not in

Big plastic toys, wagons, etc.

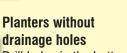
Keep toys turned over or inside when not in use. If water can get inside the toy or tire swing, drill drainage holes in the bottom.





Deflated toys

Drain off water, dry out, and store indoors when not in use.



Drill holes in the bottom of your planter.



Empty and store upside down or in a garage or

Watering Cans



Wheelbarrows

Turn wheelbarrows over or store them upright. Check them weekly and empty any water found.

Rain Barrels

Sand boxes

Drill small drainage holes in the bottom

of the sand box.

Cover tops of rain barrels with tightly fitted screen. (Use nylon window screen and secure with a bungee cord or other tight elastic.) Mosquitoes will use the overflow hole to get in and lay their eggs; either plug hole or contact your local mosquito control agency for guidance.*

Decorative Ponds

Add a fountain, waterfall or other device to prevent standing water, or contact your local mosquito control agency on how to treat for mosquito larvae.*

Pet dishes and planter saucers

Dump the water out or rinse the dish or saucer every 3-5 days.

Self-watering planters

Tightly seal the watering hole after adding water. The most effective method for preventing mosquitoes is to not use these planters.

Boats

Empty all the water possible. Cover boats in storage with tight-fitting tarps or use boat shrink wrap.



Behind the shed and under shrubs

Look under bushes and in overlooked spots in the yard and remove debris that can hold water.



Pools and pool covers

Keep pool covers tight. If you know of an abandoned home in your neighborhood with a neglected pool, contact your local mosquito control agency.*

Jet skis

Rinse out the foot depressions with a hose every week. Jet skis can be tightly tarped or stored indoors.

*For contact information on your local mosquito control agency, visit http://www.nj.gov/dep/enforcement/pcp/ bpo-mfagencies.htm.

The Monmouth County Mosquito Control Division is acknowledged for information contained in this brochure.